

FEATURES

- 0 5 to 0 300 psi
- **Low Cost Sensor Element**
- **Internal Temperature** Compensation
- · Differential, Gage and **Absolute**

APPLICATIONS


- Pneumatic Controls
- **Automotive Diagnostics**
- **Medical Equipment**
- **Dental Equipment**
- **Environmental Controls**

GENERAL DESCRIPTION

The SCC series offer an extremely low cost sensor element with a temperature stable output when driven with a constant current source. These integrated circuit sen-sors were designed for extremely cost sensitive applications where precise accuracy over a wide temperature range is not required. This series is intended for use with non-corrosive, non-ionic working fluids such as air and dry gases.

Absolute devices have an internal vacuum reference and an output voltage proportional to applied pressure. The differential devices allow application of pressure to either side of the diaphragm and the devices are thereby available to measure both differential and/or gage pressures.

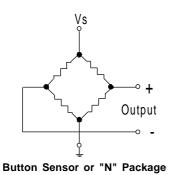
This product is packaged either in SenSym's standard low cost chip carrier "button" package, a plastic ported "N" package, a metal package or a dual inline package (DIP). All packages are designed for applications where the sensing element is to be integral to the OEM equipment. These packages can be O-ring sealed, epoxied, and/or clamped onto a pressure fitting. A closed bridge four-pin SIP configuration is

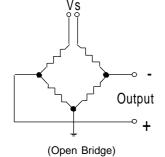


provided for electrical connection to the button package. The TO can and the DIP offer a 5-pin open bridge configuration.

Out+

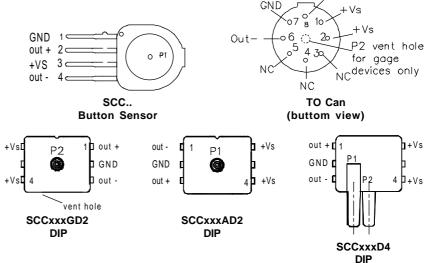
EQUIVALENT CIRCUIT





TO Can or DIP Package

ELECTRICAL CONNECTIONS



The polarity indicated is for pressure applied to

SCC.../SCC...N SCC...ASO/GSO P1 P1 (forward gage) SCC...DD4

SCC...GD2 SCC...AD2 (backward gage) (forward gage)



SCC SERIES

Pressure Sensors



PRESSURE SENSOR CHARACTERISTICS

Maximum Ratings (For All Devices)

Supply Current, I_s 1.5 mA

Temperature Ranges

0°C to +50°C Compensated Operating -40°C to +85°C Storage -55°C to +125°C

0 to 100 %RH Humidity Lead Temperature (soldering 4 sec) 250°C Common-Mode Pressure 150 psi

Performance Characteristics (Individual Models) I_s = 1.0 mA, T_A = 25°C¹

Part Number	Operating Pressure Range	Maximum Over Pressure	Accuracy ²	Effect On Span ³ (0°C-50°C)	Effect On Offset ⁴ (0°C-50°C)	Full-Scale Span⁵ (mV)
SCC05(D,G)	0-5 psid(g)	20 psi	0.50%	1.50%	2.00%	25-65
SCC15A	0-15 psia	30 psia	0.50%	1.50%	2.00%	30-95
SCC15(D,G)	0-15 psid(g)	30 psi	0.50%	1.50%	2.00%	40-95
SCC30(A,D,G)	0-30 psid(g)	60 psi	0.50%	1.50%	2.00%	60-150
SCC100A	0-100 psia	150 psia	0.50%	1.50%	2.00%	85-225
SCC100(D,G)9	0-100 psig	150 psig	0.50%	1.50%	2.00%	85-225
SCC300A	0-300 psia	450 psia	0.50%	1.50%	2.00%	50-120

Performance Characteristics (All Models) I_s = 1.0 mA, T_a = 25°C

Characteristics	Min.	Тур.	Max.	Unit
Zero Pressure Offset	-30.0	-10	20.0	mV
Combined, Linearity, Hysteresis, Repeatability ²		0.25	0.50	%FSO
Temperature Effect on Span ^{3, 8}		0.25	1.50	%FSO
Temperature Effect on Offset ^{4,8}		0.50	2.00	%FSO
Long Term Stability of Offset and Span ⁶		0.10		%FSO
Response Time (10% to 90%) ⁷		0.10		mSec
Input Impedance	4.00	5.00	6.50	kΩ
Output Impedance	4.00	5.00	6.50	kΩ

Specification Notes:

- Reference Conditions: Supply Current = 1.0 mA, T,=25°C, Common-mode Line Pressure = 0 psig, Pressure Applied to P1, unless otherwise noted. Accuracy is the sum of Hysterisis and Linearity. Hysterisis is the maximum output difference at any point within the operating pressure range for increasing and decreasing pressure. Linearity refers to the best straight line fit as measured for the offset, full-scale and 1/2 full-scale pressure at 25°C.
- This is the maximum temperature shift for span when measured between 0°C and 50°C relative to the 25°C reading. Typical temperature coefficients for span and resistance are -2200 ppm/°C and +2200 ppm/°C respectively.
- This is the maximum temperature shift for offset when measured between 0°C and 50°C relative to the 25°C reading.
- Span is the algebraic difference between the output voltage at full-scale pressure and the output at zero pressure Maximum difference in output at any pressure with the operating pressure range and temperature within
- 0°C to 50°C after:
 - 100 temperature cycles, 0°C to 50°C
 - 1.0 million pressure cycles, 0 psi to full-scale span
- Response time for a 0 psi to full-scale span pressure step change. 10% to 90% rise time
 Temp effect on span and offset are guaranteed by design. Therefore these parameters are not 100% tested.
- The SCC100D devices can only be used in a forward gauge mode. Application of more than 30 psig to the back side of any of the SCC Series devices can result in device failure.



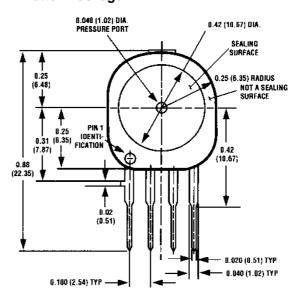
January 1998/040



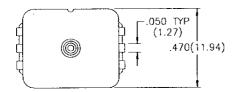
PHYSICAL DIMENSIONS

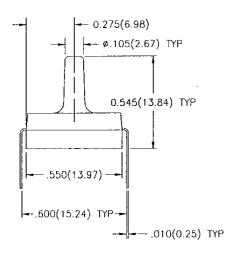
0.20 (5.08) 0.040 (1.02) DIA. GAGE PORT

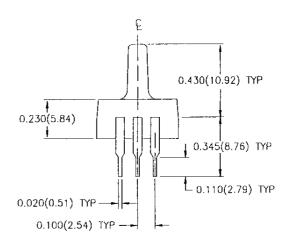
Button Package



Basic Sensor DIP "D2" Package



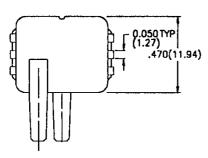


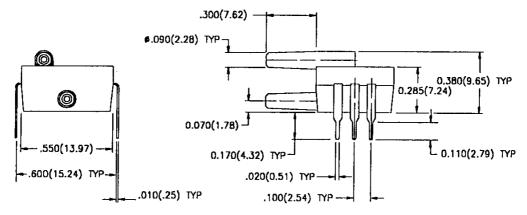




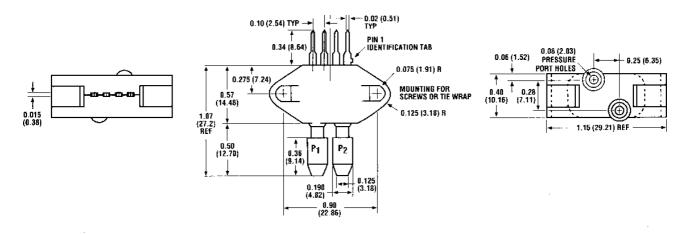
PHYSICAL DIMENSIONS (cont.)

Basic Sensor DIP "D4" Package





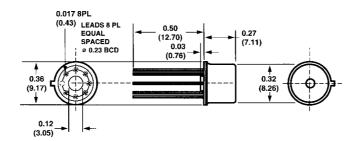
N Package



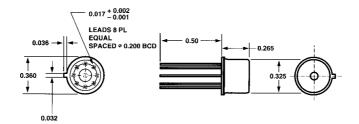


PHYSICAL DIMENSIONS (cont.)

AHO Package (TO-5)



GSO Package (TO-39)



ORDERING INFORMATION

	Order Part Number						
Pressure Range	Button Package	"N" Package	TO Package	DIP Package	DIP Package		
		J		single port	Dual port		
Absolute Pressure							
0 - 15 psi	SCC15A	SCC15AN	SCC15AHO	SCC15AD2			
0 - 30 psi	SCC30A	SCC30AN	SCC30AHO	SCC30AD2			
0 - 100 psi	SCC100A	SCC100AN	SCC100AHO	SCC100AD2			
0 - 300 psi			SCC300AHO				
Gage Pressure							
0 - 5 psi	use	use	SCC05GSO	SCC05GD2			
0 - 15 psi	differential	differential	SCC15GSO	SCC15GD2			
0 - 30 psi	devices	devices	SCC30GSO	SCC30GD2			
0 - 100 psi							
Differential Pressure							
0 - 5 psi	SCC05D	SCC05DN			SCC05DD4		
0 - 15 psi	SCC15D	SCC15DN			SCC15DD4		
0 - 30 psi	SCC30D	SCC30DN			SCC30DD4		
0 - 100 psi ⁽⁹⁾	SCC100D	SCC100DN			SCC100DD4		

SenSym and Sensortechnics reserve the right to make changes to any products herein. SenSym and Sensortechnics do not assume any liability arising out of the application or use of any product or circuit described herein, neither does it convey any license under its patent rights nor the rights of others.

January 1998/040

