1.5mm Height Sidepush™ (Surface Mount Type)

SKRE Series



Horizontal type with 3.9×3.55×1.5mm dimension.

Detector

Push

Slide

Rotary

Encoders

Power

Dual-in-line Package Type

TACT Switch™

Custom-**Products**

Product Line

1 Toddot Emil									
Product No.	Operating force	Operating direction	Travel (mm)	Rating (max.)	Rating (min.)		Initial contact resistance	Variety	Minimum order unit (pcs.)
SKRELHE010	1.57N							Without guide	
SKRELFE010	2.16N	Horizontal	0.2	50mA 12V DC	10μA 1V DC	100,000cycles	100m max.	bosses	5,000
SKRELJE010	1.57N						100m max.	With guide	
SKRELGE010	2.16N							bosses	

Specification of Embossed Taping Package (Taping Packaging for Auto-insertion) Reel Size Unit:mm

Plastic Reel

Numl	_				
1 reel	1 case /Japan	1 case /export packing	Tape width (mm)		
5,000	50,000	50,000	12		

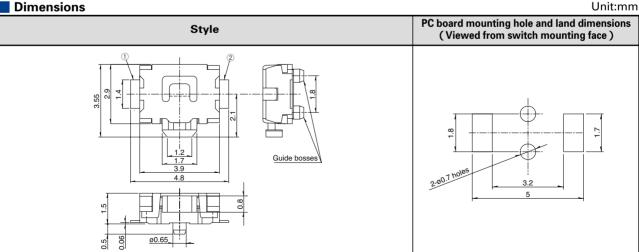
Snap-in Type Surface

Mount Type Radial

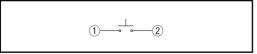
Type

Sharp Feeling Soft Feeling

Dimensions



Circuit Diagram



Note

- 1. Please place purchase orders for taping products per minimum order unit (1 reel or a case).
- 330mm diameter reel requirements, please contact us.

Detector

Push

Slide

Rotary

Encoders

Power Dual-in-line Package Type TACT Switch™ Custom-**Products**

Sharp Feeling Soft **Feeling** Snap-in Type Surface Mount Type Radial Type

ist of Varieties

Sharp Feeling Type

Series		SKSC	SKRE	SKRT	SKRV	SKRH	SKQU	SKRG	SKQK	SKQN	SKRC			
	Photo					•		•			888	No		
	Туре			Surface mount					Radial					
	Features		Low-profile Horizontal Horizontal type type		4–direction switch + push switch		Round terminal type		Round terminal Horizontal type	Water-proof				
Oper	Ve	rtical												
Operating direction	Horizontal													
		w	3.5	3.9	4.5	6.45	7.35	40 /00	6.6	7.3	φ9			
	Dimensions (mm)			3.55		6.4	7.5	10		φ6.2		6.85		
		н	1.25	1.5	3.3	4	5	7.1	4.3	5	7.1	13		
f	1N Operation force coverage		‡	‡	•	See the relevant pages for respective product descriptions		1	‡	‡	1			
	5N													
Gro	Ground terminal													
	Operating temperature		-20 to +70 SKRV/QK											
	range		-30 to +85											
Elec	Insulation resistance			100M min. 100V DC										
Electrical performance	Vo	ltage roof	250V AC for 1min. SKSC/RE/RV/RH : 100V AC for 1min.											
			10 to 55 to 10Hz/min., the amplitude is 1.5mm for all the frequencies, in the 3 direction of X, Y and Z for 2hours respectively											
Durability	Life	etime	Shall be in accordance with individual specifications.											
Envi	С	old	-30 ± 2 for 96h											
Environmenta performance	Dry	heat	80 ± 2 for 96h											
ental	Dam	p heat	60 ± 2 , 90 to 95%RH for 96h											

W: Width. The most outer dimension excluding terminal portion.
 D: Depth. The most outer dimension excluding terminal portion.
 H: Height. The minimum dimension if there are variances.

294

293

295

292

TACT Switch™ Cautions307 Product Line of Knob for TACT Switch™.....

480

482

481

Note

Page

289

290

The automotive operating temperature range to be individually discussed upon request.

291

250

Detector

Push

Slide

Rotary

Encoders

Power

Dual-in-line Package Type

TACT Switch¹¹

Custom-

Products

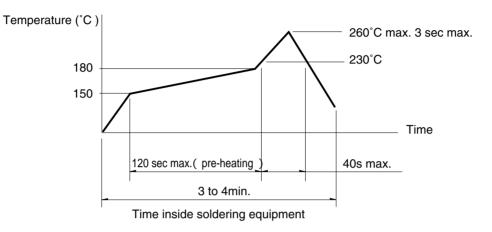
Snap-in Type Surface Mount Type Radial Type

Soldering Conditions

Condition for Reflow

Available for Surface Mount Type.

- 1. Heating method: Double heating method with infrared heater.
- 2. Temperature measurement: Thermocouple 0.1 to 0.2 CA(K)or CC(T)at solder joints(copper foil surface). A heat resistive tape should be used to fix thermocouple.
- 3. Temperature profile



Note

- 1. The above temperature shall be measured on the mounting surface of a PC board. There are cases where the PC board's temperature greatly differs from that of the switch, depending on the material, size, thickness of PC boards and others. The above-stated conditions shall also apply to switch surface temperatures.
- 2. Soldering conditions differ depending on reflow soldering machines. Prior verification of soldering condition is highly recommended.

Sharp Feeling Conditions for Auto-dip Available for Snap-in Type and Radial Type (Except SKHJ, SKHL, SKQJ, SKQK, SKEG series)

Items	Condition				
Flux built-up	Mounting surface should not be exposed to fluk				
Preheating temperature	Ambient temperature of the soldered surface of PC board. 100 max.				
Preheating time	60s max.				
Soldering temperature	260 max.				
Duration of immersion	5s max.				
Number of soldering	2times max.				

Manual Soldering (Except SKRT Series)

Items	Condition				
Soldering temperature	350 max.				
Duration of soldering	3s max.				
Capacity of soldering iron	60W max.				

Notes

- 1. Consult with us for availability of TACT Switch™ washing.
- 2. Prevent flux penetration from the top side of the TACT \widetilde{Switch}^{TM} .
- 3. Switch terminals and a PC board should not be coated with flux prior to soldering.
- 4. The second soldering should be done after the switch is stable with normal temperature.
- 5. Use the flux with a specific gravity of min 0.81. (EC-19S-8 by TAMURA Corporation, or equivalents.)